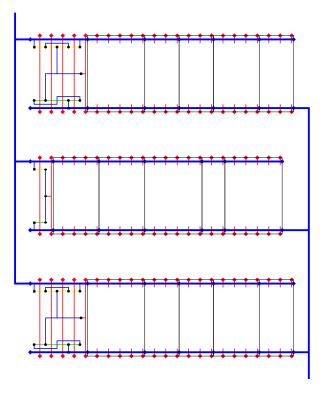
Placement & Routing

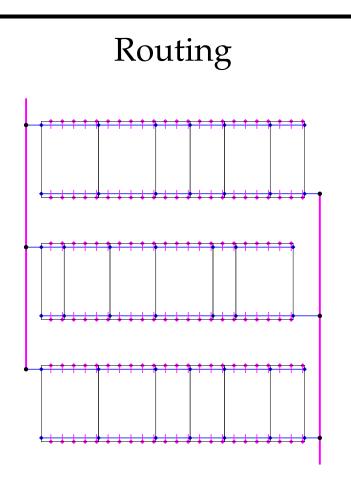
Inter-Digitated Power and Ground



Inter-digitated power and ground rails can be routed using only one metal layer.¹

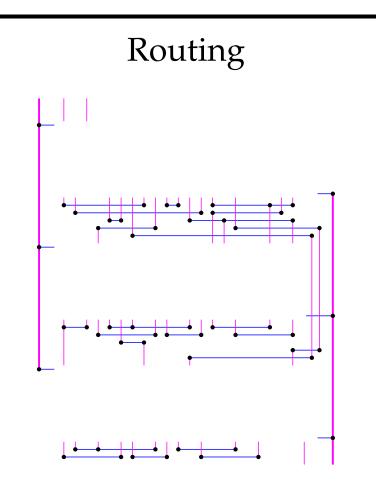
¹note – poly may not be used in power routing - see latch-up rules

Placement & Routing

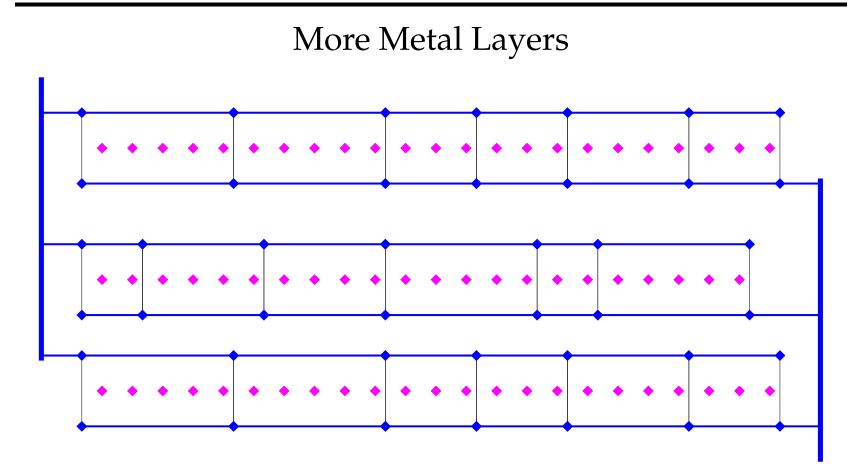


In the routing channels between the cells we route metal1 horizontally and metal2 vertically.

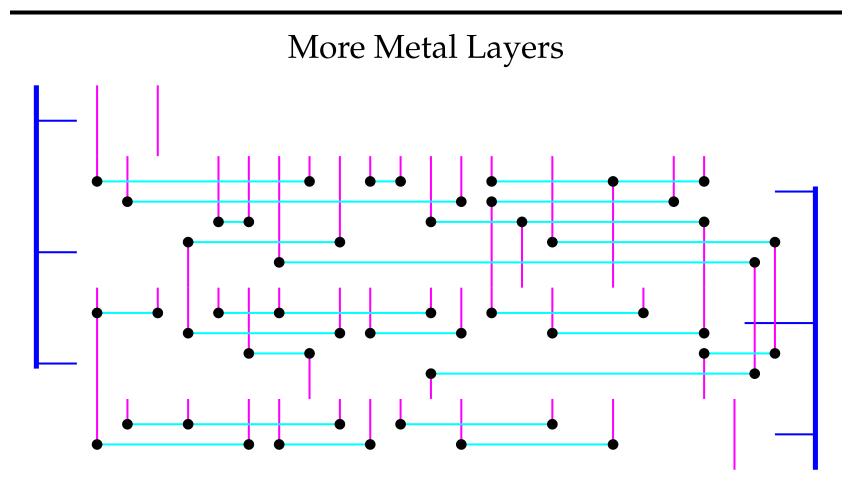
Placement & Routing



In the routing channels between the cells we route metal1 horizontally and metal2 vertically.

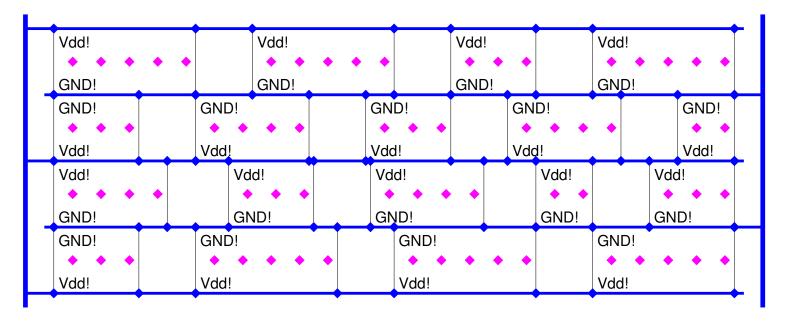


With this approach we can route safely over the cell to the specified pins leading to much smaller gaps between cell rows.



With this approach we can route safely over the cell to the specified pins leading to much smaller gaps between cell rows.

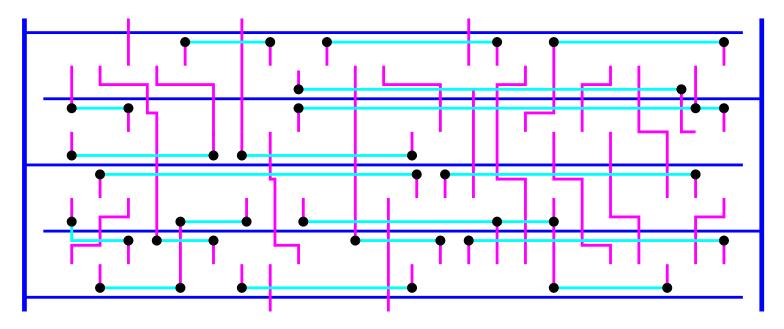
Alternative Placement Style



By flipping every second row it may be possible to eliminate gaps between rows. N-wells are merged and power or ground rails are shared.

This approach is normally associated with sparse rows and non channel based routing algorithms.

Alternative Placement Style



By flipping every second row it may be possible to eliminate gaps between rows. N-wells are merged and power or ground rails are shared.

This approach is normally associated with sparse rows and non channel based routing algorithms.